RoHSଔ

Compliant



25W, 120~277Vac Input, Constant Current LED Driver

Features

Power Rating: 25W

Input Voltage: 120-277Vac ± 10%

Dimmable with 10-V dimmer

Auxiliary power: 12Vdc, 20mA max

UL Class 2 output options available, Class P, Type HL

OVP, OCP, SCP

IP66

5-year warranty

Plastic case

Application

• Indoor or outdoor lights

Constant current design Fixed output current(300mA-1400mA) Efficiency to 84%



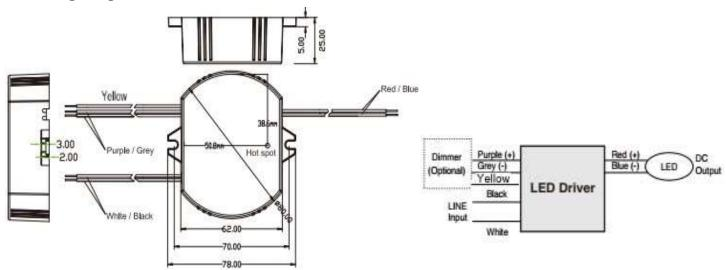
*Product images are for illustrative purposes only and may vary from actual design.

■ **Model List***(See part number scheme for model number details)

Model Number	Input Voltage Range	Output Power	Output Voltage	Output Current Min.	Output Current Max.	Efficiency	Certification
LXWCD025S035PS-3	120~277Vac ± 10%	25W	24-72V	350mA	350mA	86%@220Vac	-/-
LXWCD025S045PS-3*	120~277Vac ± 10%	25W	21-56V	450mA	450mA	85%@220Vac	UL/-
LXWCD025S070PS-3*	120~277Vac ± 10%	25W	12-36V	700mA	700mA	85%@220Vac	UL/cUL
LXWCD025S104PS-3*	120~277Vac ± 10%	25W	8-24V	1040mA	1040mA	84%@220Vac	UL/cUL
LXWCD025S140PS-3*	120~277Vac ± 10%	25W	6-18V	1400mA	1400mA	82%@220Vac	UL/cUL

^{*}Class 2 outputs (-3= 3-wire dimming option, Contact Autec Sales for 2-wire dimming options)

■ Wiring Diagram



Technical Sales / Customer Service: +1-818-338-7788 Email: sales@autec.com 31328 Via Colinas Suite 102 • Westlake Village, CA 91362 USA www.autec.com June 13, 2019

1/6



■ Wiring Diagram(cont.)

Wire Specifications			
Input	12", UL 1316 #18AWG (Black and White)		
Output	12", UL 1316 #18AWG (With Non-Class 2 output)		
Output	12", UL 1316/1430 #22AWG (With Class 2 Output) (Red and Blue)		
Dimming	12". UL 1316/1430 #22AWG (Purple and Grev), Auxiliary power: 12Vdc, 20mA max (Yellow)		

■ Technical Data

Input voltage range	120~277Vac ± 10%
Frequency	50/60Hz
Power factor	> 0.9 under 120~277Vac input with 80~100% load condition (for all output currents)
Inrush current	10A @ 120V
Max input current	0.28A @120V, 0.16A @240V, 0.13A @277V
THD	< 20% under 120~277Vac input with 80~100% load condition (for all output currents)
Load Regulation	± 2%
Line Regulation	± 2%
Current Tolerance	± 5% at full load condition
Turn-on Delay Time	< 0.5s at full load condition
Overshoot	< 10% at full load condition
No Load Power Consumption	<1W
Ripple & Noise (pk-pk)	<10%
Withstand voltage	Input to output, 4,000Vdc, 2mA
Leakage current	Maximum 0.5mA at 277Vac, 60Hz input
Protection	Over voltage protection: Hiccup mode. Protection will trigger when load voltage exceeds specified output voltage and will auto recover after the fault mode is removed. Over current protection: Hiccup mode. Protection will trigger when load current exceeds specified output current and will auto recover after the fault mode is removed. Short circuit protection: Hiccup mode. Protection will trigger when short circuit and will auto recover after the fault mode is removed.
Operating temperature	-40 to 60°C
Storage temperature	-40 to 85°C
Humidity	5% to 95%
MTBF	374,000 hours at 40°C ambient (~70°C case temp)
Life rating	75,000 hours at 120Vac input, 100% load and 60°C case temperature

Technical Sales / Customer Service: +1-818-338-7788 • Email: sales@autec.com
31328 Via Colinas Suite 102 • Westlake Village, CA 91362 USA
June 13, 2019



■ Technical Data(cont.)

Maximum case	90°C	
temperature	90 C	
Length (L)	3.15" (80mm)	
Width (W)	3.07" (78mm)	
Height (H)	1.00" (25.4mm)	
Mounting (M)	unting (M) 2.76" (70mm)	
Packing	0.19kg/unit; 50 pcs/carton; 2000pcs/pallet	

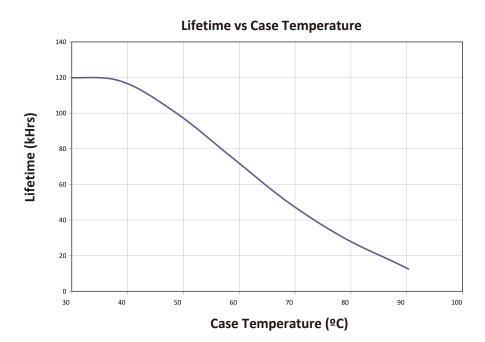
■ Safety Compliance

	UL/cUL	UL 8750, Class P, Type HL
CE EN61347-1, EN61347-2-13		EN61347-1, EN61347-2-13
FCC, 47CFR Part 15		ANSI C63.4:2009 Class B (Consumer Limit)
EN61000-3-2		Harmonic Current Emissions Class C

Disclaimer:

Autec Power Systems' (Autec) LED Drivers are Hi-Pot tested during the manufacturing process. Autec assumes no responsibility for secondary Hi-Pot testing at customer location or designated production line(s). Should customer require further Hi-Pot testing, at their own production line, following assembly of the LED Driver into the customer's assembled fixture, Autec requests advance notice. This request must be communicated to Autec in a timely manner and is recommended to be requested at time of issuing each purchase order.

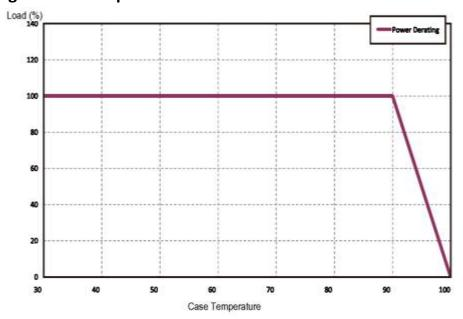
■ Lifetime vs Case Temperature



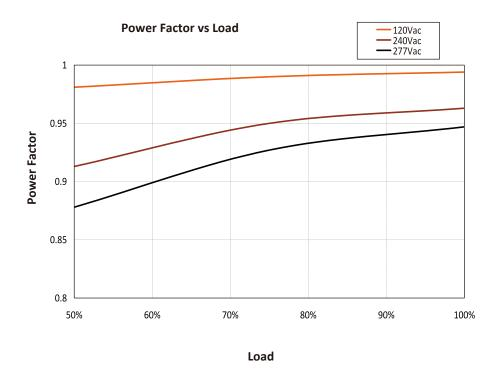
Technical Sales / Customer Service: +1-818-338-7788 • Email: sales@autec.com
31328 Via Colinas Suite 102 • Westlake Village, CA 91362 USA
June 13, 2019
3 / 6



■ Power Derating vs Case Temperature



■ Power Factor vs Load LXWCD025S070PS-3



Technical Sales / Customer Service: +1-818-338-7788 • 31328 Via Colinas Suite 102 • Westlake Village, CA 91362 USA June 13, 2019

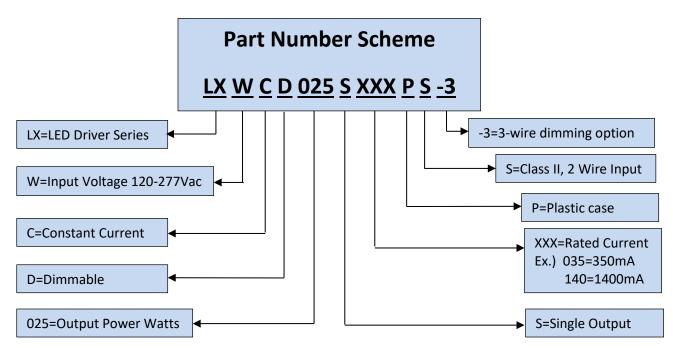
4/6

Email: sales@autec.com
www.autec.com



■ Efficiency vs Load LXWCD025S070PS-3





^{*}Product images are for illustrative purposes only and may vary from actual design.

Technical Sales / Customer Service: +1-818-338-7788 • Email: sales@autec.com
31328 Via Colinas Suite 102 • Westlake Village, CA 91362 USA
June 13, 2019
5 / 6

^{*}Specifications are subject to change without notice. Autec is not responsible for issues arising from errors or omissions.





Data	Rev.	Description of Change			
Date		Item	From	То	
2018-02-07	Α	Efficiency Improvement			

Technical Sales / Customer Service: +1-818-338-7788 • Email: sales@autec.com
31328 Via Colinas Suite 102 • Westlake Village, CA 91362 USA
June 13, 2019
6 / 6