

1 Description

The iW3627 is a high-performance single-stage AC/DC constant voltage (CV) controller with high power factor correction. It supports most commonly used isolated and non-isolated topologies including flyback, buck-boost, and buck. The device operates in constant on-time mode to achieve high power factor (>0.9) across a wide load range. It can achieve excellent output voltage regulation over line and load variation without the need for a secondary feedback circuit. It also eliminates the need for external loop compensation while maintaining stability over all operating conditions with different types of loads, including downstream DC-DC converter, constant current (CC) load, LED load, and constant resistive (CR) load. The iW3627 integrates a proprietary technique that adaptively adjusts output voltage limits to maintain overshoot and undershoot transients to less than 10% of the nominal output voltage for any load transient. The iW3627 operates in pulse-frequency-modulation (PFM) mode at light load to eliminate audible noise, and at the same time achieving less than 200mW no-load standby power consumption.

Dialog's innovative proprietary technology maximizes the iW3627 performance in a tiny SOT-23 package. The iW3627 provides maximum design flexibility by providing two multi-function pins that allow users to configure maximum and minimum switching frequencies with no cost or size impact. In addition to providing input voltage sensing for input under-voltage protection, the V_{IN} pin also enables the active start-up scheme to achieve the shortest possible start-up time without sacrificing active efficiency.

2 Features

- All-in-one low-cost off-line high power factor (PF) constant voltage (CV) controller supports flyback, buck-boost, and buck topologies in isolated or nonisolated designs
- Primary-side control achieves very tight line and load regulation (±3%)
- Enhanced MOSFET driver supports output power up to 90W or above in a tiny SOT-23 package
- User-configurable minimum switching frequency (600Hz/1kHz) ensures no-load standby power consumption < 200mW or below
- Internal loop compensation ensures stable operation with different types of loads: downstream DC-DC converter, constant current (CC) load, LED load, and constant resistive (CR) load
- Supports wide range of output capacitance (with output voltage ripple ranging from 1% to 20% at full load)

- Supports universal AC input (90V_{AC} 277V_{AC}) and DC input
- Adaptively adjusted output voltage limits accommodating different load conditions ensures <10% overshoot and undershoot for any load transient
- User-configurable maximum PWM switching frequency (90kHz or 120kHz)
- Built-in soft-start achieves fast and smooth start-up for all different operating conditions
- Active start-up scheme enables fastest possible startup
- Built-in single-point fault protection features: output over-load, output over-voltage, output short and input voltage under-voltage protections
- Built-in over-temperature protection
- No audible noise over entire operating range

3 Applications

- Smart LED lighting
- LED lighting ballast
- Front-end pre-regulator



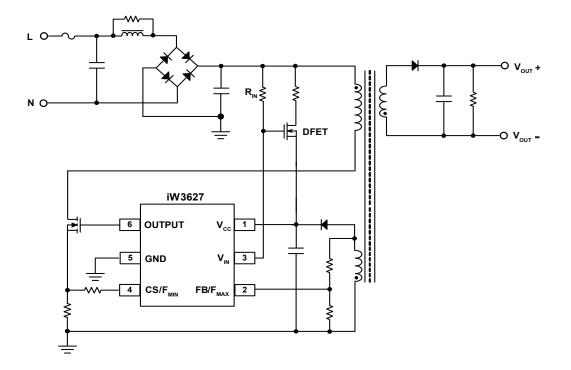


Figure 3.1 : iW3627 Typical Application Circuit (Isolated Flyback Application)

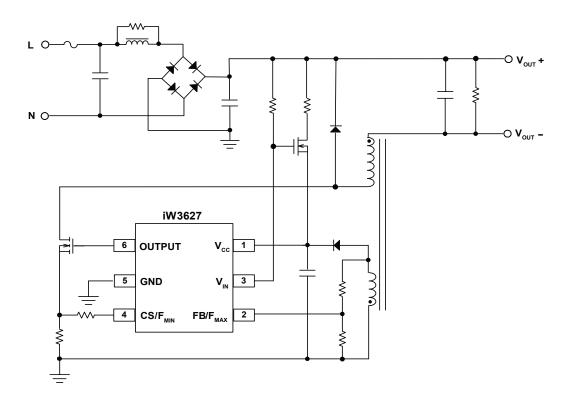


Figure 3.2 : iW3627 Typical Application Circuit (Buck Application)

Product Summary

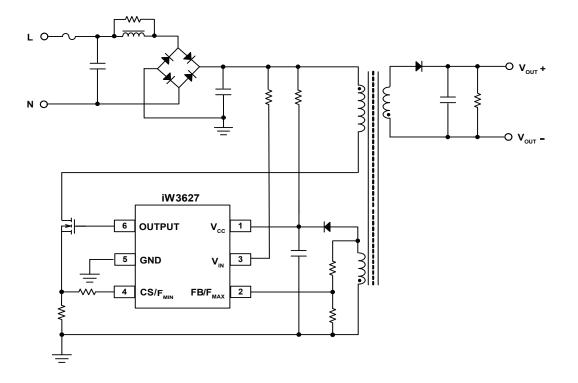


Figure 3.3 : iW3627 Typical Application Circuit (Isolated Flyback Application Without Using Active Start-up Device)

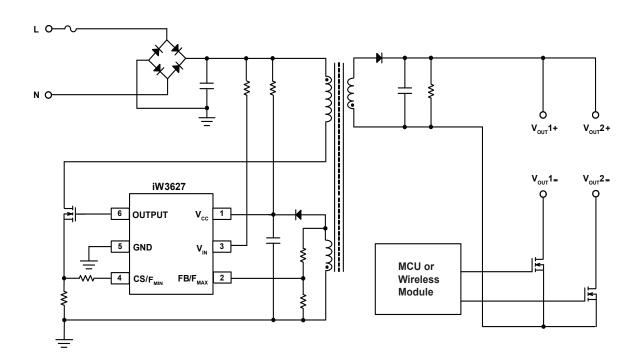
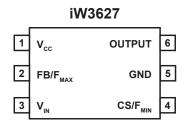


Figure 3.4 : iW3627 Typical Application Circuit (Smart Lighting)



4 Pinout Description





Pin Number	Pin Name	Туре	Pin Description
1	V _{CC}	Power Input	Power supply to control logic and MOSFET drive.
2	FB/F _{MAX}	Analog Input	Multi-function pin. Used to configure maximum switching frequency (F_{MAX}), and to enable/disable over-load protection (OLP) at the beginning of start-up. It also provides output voltage sense for primary regulation during normal operation.
3	V _{IN}	Analog Input	Multi-function pin. Used to control active start-up device and sense line voltage.
4	CS/F _{MIN}	Analog Input	Multi-function pin. Used to configure minimum switching frequency (F_{MIN}) at the beginning of the start-up. It also provides primary current sense for cycle-by-cycle peak current control and limit during normal operation.
5	GND	Ground	Ground.
6	OUTPUT	Output	Gate drive for external MOSFET switch.

iW3627

Off-Line Digital Constant-Voltage LED Driver with Power Factor Correction

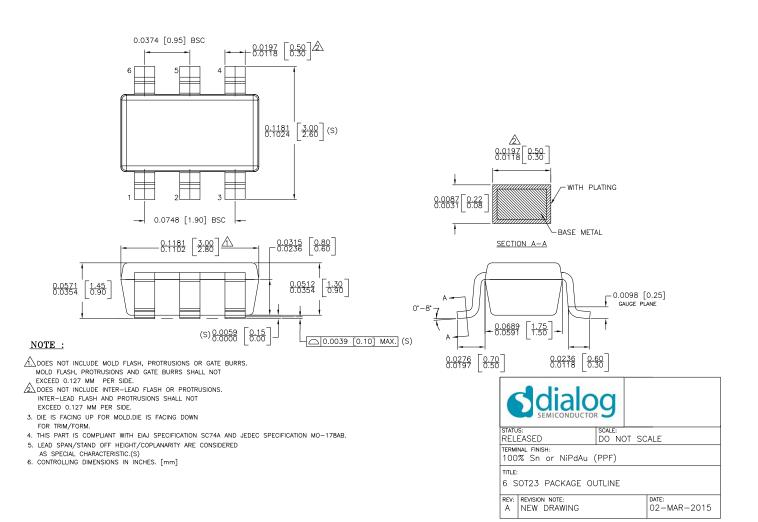
5 Absolute Maximum Ratings

Absolute maximum ratings are the parameter values or ranges which can cause permanent damage if exceeded.

Parameter	Symbol	Value	Units
DC supply voltage range (pin 1, I_{CC} = 20mA max)	V _{cc}	-0.3 to 18.0	V
Continuous DC supply current at V_{CC} pin (V_{CC} = 15V)	I _{cc}	20	mA
V _{IN} (pin 3)		-0.3 to 18.0	V
OUTPUT (pin 6)		-0.3 to 18.0	V
FB/F _{MAX} input (pin 2, I _{FB/OTP} ≤ 10mA)		-0.7 to 4.0	V
CS/F _{MIN} input (pin 4)		-0.3 to 4.0	V
Maximum junction temperature	T _{JMAX}	150	°C
Operating junction temperature	T _{JOPT}	-40 to 150	°C
Storage temperature	T _{STG}	-65 to 150	°C
Thermal resistance junction-to-ambient	θ _{JA}	190	°C/W
ESD rating per JEDEC JESD22-A114		±2,000	V
Latch-up test per JESD78D		±100	mA



Off-Line Digital Constant-Voltage LED Driver with Power Factor Correction 6 Physical Dimensions



7 Ordering Information

Part Number	Description	Package	Description
iW3627-00	$V_{IPK(LOW)}$ = 0.16V, maximum NV _O up to 90V	SOT-23	Tape & Reel ¹
iW3627-01	$V_{IPK(LOW)}$ = 0.2V, maximum NV _O up to 145V	SOT-23	Tape & Reel ¹

Note 1: Tape & Reel packing quantity is 3,000/reel. Minimum packing quantity is 3,000.

Product Summary Rev. 1.4



Disclaimer

Information in this document is believed to be accurate and reliable. However, Dialog Semiconductor does not give any representations or warranties, expressed or implied, as to the accuracy or completeness of such information. Dialog Semiconductor furthermore takes no responsibility whatsoever for the content in this document if provided by any information source outside of Dialog Semiconductor.

Dialog Semiconductor reserves the right to change without notice the information published in this document, including without limitation the specification and the design of the related semiconductor products, software and applications.

Applications, software, and semiconductor products described in this document are for illustrative purposes only. Dialog Semiconductor makes no representation or warranty that such applications, software and semiconductor products will be suitable for the specified use without further testing or modification. Unless otherwise agreed in writing, such testing or modification is the sole responsibility of the customer and Dialog Semiconductor excludes all liability in this respect.

Customer notes that nothing in this document may be construed as a license for customer to use the Dialog Semiconductor products, software and applications referred to in this document. Such license must be separately sought by customer with Dialog Semiconductor.

All use of Dialog Semiconductor products, software and applications referred to in this document are subject to Dialog Semiconductor's Standard Terms and Conditions of Sale, available on the company website (www.dialog-semiconductor.com) unless otherwise stated.

Dialog and the Dialog logo are trademarks of Dialog Semiconductor plc or its subsidiaries. All other product or service names are the property of their respective owners.

© 2018 Dialog Semiconductor. All rights reserved.

RoHS Compliance

Dialog Semiconductor's suppliers certify that its products are in compliance with the requirements of Directive 2011/65/EU of the European Parliament on the restriction of the use of certain hazardous substances in electrical and electronic equipment. RoHS certificates from our suppliers are available on request.

Contacting Dialog Semiconductor

United Kingdom (Headquarters) Dialog Semiconductor (UK) LTD Phone: +44 1793 757700

Germany Dialog Semiconductor GmbH Phone: +49 7021 805-0

The Netherlands Dialog Semiconductor B.V. Phone: +31 73 640 8822

Email info_pcbg@diasemi.com

North America

Dialog Semiconductor Inc. Phone: +1 408 845 8500

Japan

Dialog Semiconductor K. K. Phone: +81 3 5769 5100

Taiwan

Dialog Semiconductor Taiwan Phone: +886 281 786 222 Web site:

www.dialog-semiconductor.com

Hong Kong

Dialog Semiconductor Hong Kong Phone: +852 2607 4271

Korea Dialog Semiconductor Korea Phone: +82 2 3469 8200

China (Shenzhen)

Dialog Semiconductor China Phone: +86 755 2981 3669

China (Shanghai) Dialog Semiconductor China Phone: +86 21 5424 9058

Product Summary

Rev. 1.4