EAO – Your Expert Partner for **Human Machine Interfaces**

752-.401-0P - Keylock switch actuator 3 positions square

752-.401-0P - Keylock switch actuator 3 positions square



Attention: The preview is based on a sample product. This can differ from your current configuration.

Mounting

Mounting cut-out 21 mm x 21 mm

Design flush

Front

Front dimension 24 mm x 24 mm

Front shape square

Other Attributes

Weight 0,023 kg

Operating-/Indication part

Switching angle

IP-Rating

Front protection IP40

Connection Method

Terminal PCB

Actuator

Switching action Momentary - Rest(a) - Maintain(a)

Switching element

Rotary positions 3

Switching system Snap-action switching element

Contacts 2 NC + 2 NO

Switching current

Contact material Switching voltage 250 V AC

Function Keylock switch


eao 🔳

Stand: 27.12.2020

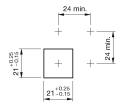
EAO – Your Expert Partner for **Human Machine Interfaces**

752-.401-0P - Keylock switch actuator 3 positions square

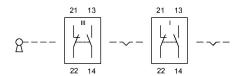
Dimensions



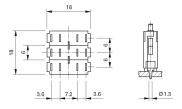
Mounting cut-outs



Wiring diagram



Component layout



Additional information

Standard lock B2 300 Further lock numbers see «Technical data»

Legend

Contacts: NC = Normally closed, NO = Normally open Switching action: A = Rest, B = Momentary, C = Maintained

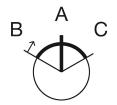
eao 🔳

Stand: 27.12.2020

EAO – Your Expert Partner for **Human Machine Interfaces**

752-.401-0P - Keylock switch actuator 3 positions square

Switching positions



e a o

Stand: 27.12.2020