

Quartz Crystal Specification Part No. + Packaging: LFXTAL025446Reel


Customer Part:

Description

- Industry standard SMD crystal Resistance welded, hermetically sealed in an inert atmosphere, glass to metal seals on leads Lead wires are mounted onto a plastic former to create a gull wing mount HC49/4HSMX Model Model Issue number 17
- **Frequency Parameters**

Frequency

- 7.37280MHz **Frequency Tolerance** ±50.00ppm
- **Tolerance Condition** @ 25°C ±2°C
- **Frequency Stability** ±50.00ppm
- **Operating Temperature Range** -10.00 to 60.00°C
- Overtone Order Fundamental
- Ageing ±5ppm typ per year @ 25°C



- Load Capacitance (CL)
- Shunt Capacitance (C0)
- Drive Level
- FSR

7pF max 500µW max

Compliant

18.00pF

- - 60.00Ω max

Environmental Parameters

- Shock: 981m/s², 6ms, 3 times in each of 3 mutually perpendicular planes
- Vibration: 10Hz-60Hz, 0.75mm amplitude, 60Hz-500Hz, 98.1m/s², 30mins in 3 mutually perpendicular planes
- Storage Temperature Range: -55 to 125°C
- **RoHS** Terminations
- **RoHS Reflow Temp** 260°C max for 10s max

Compliance

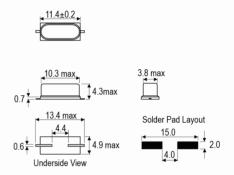
- RoHS Status (2015/863/EU) Compliant
- **REACh Status**
- MSL Rating (JDEC-STD-033): Not Applicable

Packaging Details

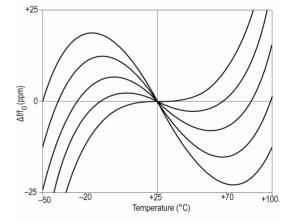
- Pack Style: Reel Tape & reel in accordance with EIA-481-D Pack Size: 1,000
- Alternative packing option available

HCA9IAHSMA

Outline (mm)



Typical Frequency vs Temperature Curves



Sales Office Contact Details: UK: +44 (0)1460 270200 Germany: 0800 1808 443

France: 0800 901 383 USA: +1.760.318.2824 Email: info@iqdfrequencyproducts.com Web: www.iqdfrequencyproducts.com

Printed on 3 Feb 21 7:50 using Part Data Sheet V1.0017