

433.92 MHz SUPER-REGENERATIVE **ASK RECEIVER**

Mod. "CASCODE+" - 5V VERSION / Cod. 3-2000810

DESCRIPTION:

Super regenerative ASK receiver manufactured in SMT technology on printed circuit. Cascoded input stage improves separation between antenna and oscillator-detector; the receive frequency tuning is achieved through a lowered variable coil.

HIGHLIGHTS:

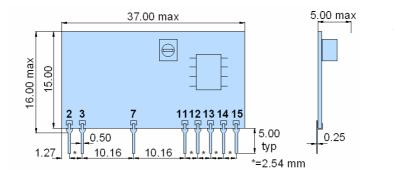
Developed according to I-ETS 300 220 e ETS 300 683 European Standard.

APPLICATIONS:

Anti-theft systems, door openers, security systems, data transmission and more.



MECHANICAL CHARACTERISTICS



Pin functions

- 2 = GND $3 = \text{RF Input}(50 \Omega)$ 7 = GND 11 = GND
- 12 = +5 Vdc
- 13 = T.P. / Slicer Threshold Control(**)
- 14 = TTL Data Output 15 = + 5 Vdc

ABS: MAX: RATINGS

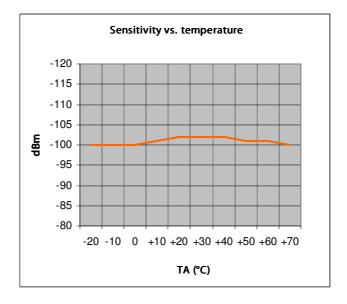
Power Supply, Vcc, PIN 12, 15:	+ 8 Volt
Radio Frequency Input, pin 3:	+ 10 dBm
Voltage of output pins with respect to GND:	+ Vcc
Storage Temperature:	- 40 ÷ + 100 °C
Operative Temperature:	- 20 ÷ + 80 °C

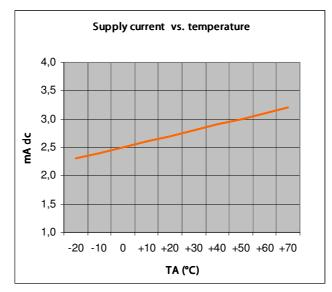
ELECTRICAL CHARACTERISTICS AT THE TEMPERATURE OF + 25 °C							
Parameter	Min.	Тур.	Max.	Unit	Notes		
Supply Voltage (Vcc)	4.5	5.0	5.5	Volt			
Current Supply	-	2.8	3.5	mA			
Receiver Frequency	-	433.92	-	MHz			
Sensitivity	-	-102	-	dBm	Note 1		
RF Bandwidth -3dB	-	±1000	-	kHz			
Antenna Spurious RF Emission	-	-	-65	dBm			
Baud rate	-	-	4800	Baud			
Start-up Time	-	-	1500	ms	Note 2		
Settling Time	-	-	150	ms	Note 3		
Logic Low	0	0.02	0.05	Volt			
Logic High	Vcc-1.5V	3.8	-	Volt			
Max. output load (on Pin 14)	-	-	47	Kohm			

MIPOT S.P.A. Fax +39 0481 62387 mipot@mipot.com

Mipot S.p.A. reserves the right to modify the specifications without notice.

TYPICAL CHARACTERISTICS (*)





*: All graphs must be considered as indicative typical results in accordance with temperature variation.

- Note 1: AM modulation 100%, square wave, 1KHz frequency.
- **Note 2:** Time by power-on to valid data reception.

Note 3: Time by activation after stand-by to valid data reception.

Note 4: All RF parameters measured with input (pin 3) connected to 50 Ohm impedance signal source or load.

(**): APPLICATION NOTE

Output data-slicer threshold can be controlled connecting a resistor with values between 1MOhm (-2dB) and 150kOhm (-10 dB) between T.P. and GND pins to decrease sensitivity (obtaining a muting effect on TTL output), or between T.P. and +Vcc increasing even further the sensitivity (about 1MOhm, +3dB). If pin 13 is used like audio output, the signal on T.P. has to be taken by means of a 100nF decoupling capacitor in order to avoid to load the output.

MIPOT S.P.A. Via Corona, n. 5 (Zona Ind.) 34701 Cormons (GO) Italy Tel.+390481 630200 r.a. Fax +39 0481 62387 mipot@mipot.com

Mipot S.p.A. reserves the right to modify the specifications without notice.