

Note: This datasheet may be out of date

Please download the latest datasheet of NTPAD5R1LDNB0 from the official website of Murata Manufacturing

NTPAD5R1LDNB0



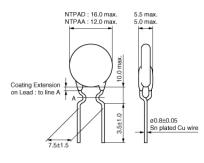






Appearance & Shape





(in mm)



Packaging Information

Packaging	Specifications	Minimum Order Quantity
В0	Bulk(Bag)	150



Features

- 1. Lead is not contained in the ceramic element, the terminations, the solder for inner connection and the coating resin.
- 2. Most suitable for power supplies of less than 100W
- 3. Excellent recovery characteristics due to resin coating with excellent heat characteristics



Limited Usage	Consumer Grade	
Other Usage	Switching power supplies, CRT monitors, Color televisions, VCR-Power supplies, Other power circuits	

1 of 3

Attention

1. This datasheet is downloaded from the website of Murata Manufacturing Co., Ltd. Therefore, it's specifications are subject to change or our products in it may be discontinued without advance notice. Please check with our sales representatives or product engineers before ordering.

2. This datasheet has only typical specifications because there is no space for detailed specifications.

Therefore, please review our product specifications or consult the approval sheet for product specifications before ordering.





Note: This datasheet may be out of date.

 ${\sf Please \ download \ the \ latest \ data sheet \ of \ NTPAD5R1LDNB0 \ from \ the \ official \ website \ of \ Murata \ Manufacturing}}$ Co., Ltd.

NTPAD5R1LDNB0



Resistance (25°C)	5.1Ω
Resistance Value Tolerance (at 25°C)	±15%
Permissible Max. Current (25°C)	3A
Permissible Max. Current (55°C)	2.6A
Thermal Time Constant	85s
Typical Dissipation Constant (25°C)	18.8mW/°C
Permissible Electrolytic Capacitor	2700µF
Measure Condition of Permissible Electrolytic Capacitor	at 100V
Operating Temperature Range	-20°C to 160°C
Lead Shape	Lead Wire type
Shape	Lead
Mass	1.92g

2 of 3

Attention

1. This datasheet is downloaded from the website of Murata Manufacturing Co., Ltd. Therefore, it's specifications are subject to change or our products in it may be discontinued without advance notice. Please check with our sales representatives or product engineers before ordering. 2.This datasheet has only typical specifications because there is no space for detailed specifications.

Therefore, please review our product specifications or consult the approval sheet for product specifications before ordering.

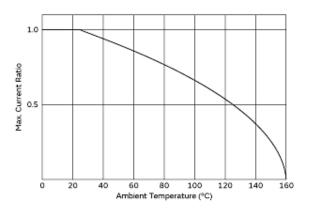


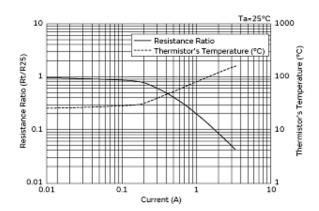


Note: This datasheet may be out of date Please download the latest datasheet of NTPAD5R1LDNB0 from the official website of Murata Manufacturing Co., Ltd.

NTPAD5R1LDNB0

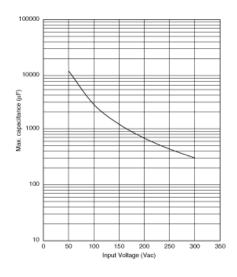






Permissible Maximum Current Derating Curve





Permissible Electrolytic Capacitor

3 of 3

Attention

1. This datasheet is downloaded from the website of Murata Manufacturing Co., Ltd. Therefore, it's specifications are subject to change or our products in it may be discontinued without advance notice. Please check with our sales representatives or product engineers before ordering.

2. This datasheet has only typical specifications because there is no space for detailed specifications.

Therefore, please review our product specifications or consult the approval sheet for product specifications before ordering.



multata URL : https://www.murata.com/