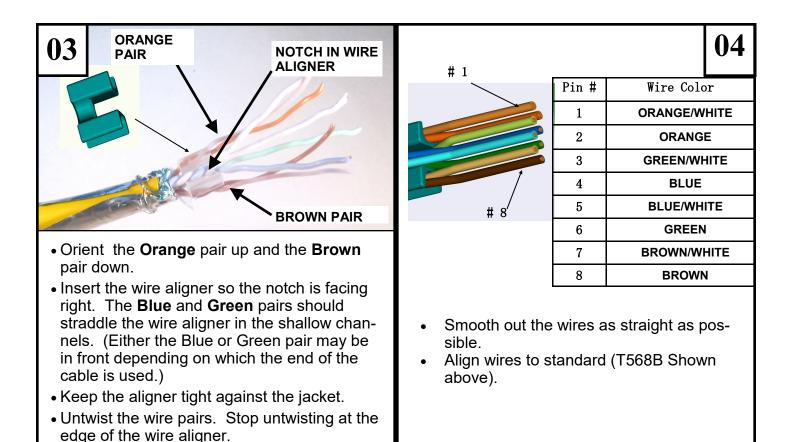
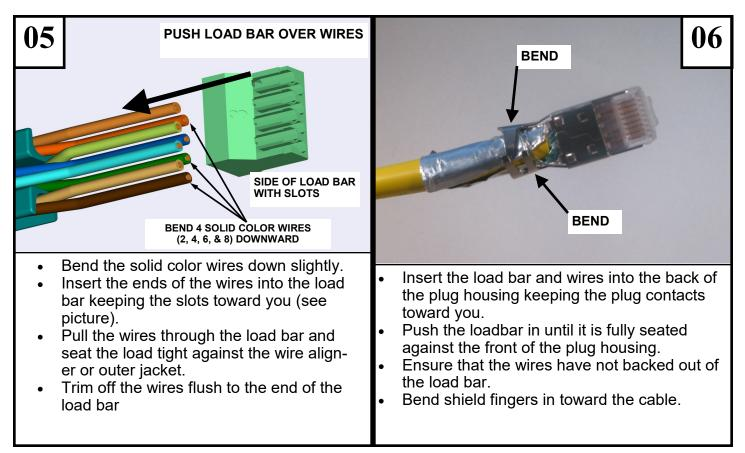
## **IP20 Plug Assembly Instructions**


01 SHIELDING	
<ul> <li>Cut cable to length. Insert cable into the boot if used.</li> <li>Strip the jacket back 1 to 1 1/2 inches.</li> <li>If using shielded cable, fold braid, drain wire, or foil back over the jacket.</li> </ul>	<ul> <li>Spread the wire pairs apart.</li> <li>Carefully cut away any spline or filler strips from the end of the cable. Cut as close to the edge of the jacket as you can without nicking the wire insulation.</li> <li>If not using a wire aligner skip to step 5</li> </ul>



## **Stewart Connector**

## **IP20 Plug Assembly Instructions**





## **Stewart Connector**