

January 2019

3-terminal filters


For automotive general use

YFF-AC series

YFF18AC YFF21AC

1608 [0603 inch] Feed through filter 2012 [0805 inch] Feed through filter

* Dimensions Code JIS[EIA]



REMINDERS FOR USING THESE PRODUCTS

Before using these products, be sure to request the delivery specifications.

SAFETY REMINDERS

Please pay sufficient attention to the warnings for safe designing when using this products.

▲ REMINDERS

 The products listed in this specification are intended for use in automotive applications under normal operation and usage conditions. The products are not designed or warranted to meet the requirements of the applications listed below, whose performance and/or quality requires a more stringent level of safety or reliability, or whose failure, malfunction or defect could cause serious damage to society, person or property.

Please understand that we are not responsible for any damage or liability caused by use of the products in any of the applications below or for any other use exceeding the range or conditions set forth in this specification sheet. If you intend to use the products in the applications listed below or if you have special requirements exceeding the range or conditions set forth in this specification, please contact us.

- (1) Aerospace/aviation equipment
- (2) Transportation equipment (electric trains, ships, etc.)
- (3) Medical equipment
- (4) Power-generation control equipment
- (5) Atomic energy-related equipment
- (6) Seabed equipment
- (7) Transportation control equipment

- (8) Public information-processing equipment
- (9) Military equipment
- (10) Electric heating apparatus, burning equipment
- (11) Disaster prevention/crime prevention equipment
- (12) Safety equipment
- (13) Other applications that are not considered general-purpose applications

When designing your equipment even for general-purpose applications, you are kindly requested to take into consideration securing protection circuit/device or providing backup circuits in your equipment.

In addition, although the products listed in this specification are intended for use in automotive applications as described above, they are not prohibited to use in general electronic equipment, whose performance and/or quality doesn't require a more stringent level of safety or reliability, or whose failure, malfunction or defect could not cause serious damage to society, person or property. Therefore, the description of this caution will be applied, when the products are used in general electronic equipment under a normal operation and usage conditions.

- 2. We may modify products or discontinue production of a product listed in this catalog without prior notification.
- 3. We provide "Delivery Specification" that explain precautions for the specifications and safety of each product listed in this catalog. We strongly recommend that you exchange these delivery specifications with customers that use one of these products.
- 4. If you plan to export a product listed in this catalog, keep in mind that it may be a restricted item according to the "Foreign Exchange and Foreign Trade Control Law". In such cases, it is necessary to acquire export permission in harmony with this law.
- 5. Any reproduction or transferring of the contents of this catalog is prohibited without prior permission from our company.
- 6. We are not responsible for problems that occur related to the intellectual property rights or other rights of our company or a third party when you use a product listed in this catalog. We do not grant license of these rights.
- 7. This catalog only applies to products purchased through our company or one of our company's official agencies. This catalog does not apply to products that are purchased through other third parties.

公TDK

3-terminal filters

For automotive general use

Overview of the YFF-AC series

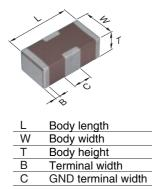
SERIES OVERVIEW

TDK 3-terminal feed through filter_YFF-AC series is a product which has feed through structure that the direct current goes through inside the component. This structure makes the distance from the product to GND shorter and reduces the ESL. Parallel effect by GND electrodes at both sides provides low ESL.

FEATURES

- Small and high-performance EMC components for automotive applications. And good attenuation characteristic in wide bandwidth.
- Very effective for the decoupling use. The number of decoupling MLCCs can be decreased because the impedance is lower than 2-terminal MLCC
- AEC-Q200 compliant.

SHAPE & DIMENSIONS



*See P-5 to P-6 for details of each dimension.

APPLICATIONS EMC counterman

 EMC countermeasure and decoupling use in power lines for automotive applications such as ADAS, Autonomous driving system, ECUs, etc.

RoHS

REACH

PRODUCT STRUCTURE



The feed through structure that the direct current goes through inside the component. This structure makes the distance from the product to GND shorter and reduces the ESL. Parallel effect by GND electrodes at both

O RoHS Directive Compliant Product: See the following for more details. https://product.tdk.com/info/en/environment/rohs/index.html

⊗TDK

Br

laloger

EMC Components

⊗TDK

CATALOG NUMBER CONSTRUCTION

YFF	18	AC	0J	105	Μ	Т	0Y	E
(1)								

(1) Series

(2) Dimensions L x W (mm)

Code	EIA	Length	Width	Terminal width
18	0603	1.60	0.80	0.25
21	0805	2.00	1.25	0.30

(3) Product internal code

Symbol	Description
AC	For automotive general use

(4) Rated voltage (DC)

Code	Voltage (DC)
OJ	6.3V
1C	16V
1E	25V
1H	50V

(5) Nominal capacitance (pF)

The capacitance is expressed in three digit codes and in units of pico Farads (pF). The first and second digits identify the first and second significant figures of the capacitance. The third digit identifies the multiplier.

(Example)101 = 100pF

 $\begin{array}{l} 222 = 2,200 p F \\ 105 = 1,000,000 p F = 1.0 \mu F \end{array}$

(6) Capacitance tolerance

Code	Tolerance	
М	±20%	

(7) Packaging style

Code	Style
Т	Taping

(8) Internal code

Code	Description
0Y	TDK internal code

(9) Reel size (mm)

Code	Size	
0	ø178	
9	ø330	

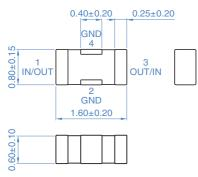
(10) Internal electrode

Code	Description
E, N	Ni

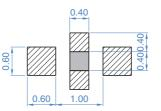
A Please be sure to request delivery specifications that provide further details on the features and specifications of the products for proper and safe use. Please note that the contents may change without any prior notice due to reasons such as upgrading.

YFF-AC series YFF18AC type (Feed through filter)

SHAPE & DIMENSIONS



RECOMMENDED LAND PATTERN



Land pattern+Solder resist Land pattern Dimensions in mm

* Make sure to connect the GND terminal of this product and the GND of the mounting circuit board by using through holes so that the distance between them is the shortest.

ELECTRICAL CHARACTERISTICS

CHARACTERISTICS SPECIFICATION TABLE

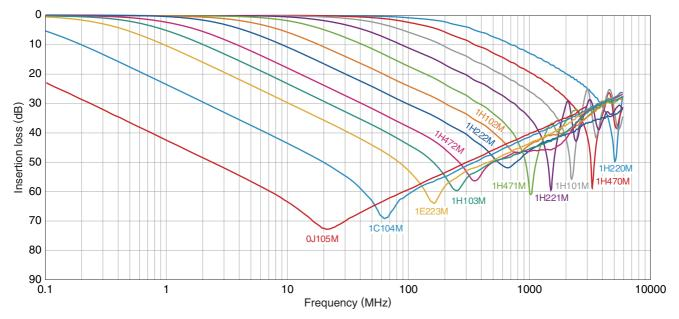
Cutoff	Insertion loss	Rated voltage	Rated current	Operating	Storage temperature	Part No.*
frequency	30dB bandwid	•	ldc	temperature range	range (After mount)	
(MHz)	(MHz)	(V)	(A)	(°C)	(°C)	
0.1	0.23 to 300	0 6.3	2	-55 to +125	–55 to +125	YFF18AC0J105MT0Y0E
0.1	0.23 to 300	0 6.3	2	-55 to +125	–55 to +125	YFF18AC0J105MT0Y9E
0.1	2 to 400	0 16	1	-55 to +125	–55 to +125	YFF18AC1C104MT0Y0N
0.1	2 to 400	0 16	1	-55 to +125	–55 to +125	YFF18AC1C104MT0Y9N
0.3	10 to 300	0 25	1	-55 to +125	–55 to +125	YFF18AC1E223MT0Y0N
0.3	10 to 300	0 25	1	-55 to +125	–55 to +125	YFF18AC1E223MT0Y9N
0.6	20 to 300	0 50	1	-55 to +125	–55 to +125	YFF18AC1H103MT0Y0N
0.6	20 to 300	0 50	1	-55 to +125	-55 to +125	YFF18AC1H103MT0Y9N
1	40 to 300	0 50	1	-55 to +125	-55 to +125	YFF18AC1H472MT0Y0N
1	40 to 300	0 50	1	-55 to +125	–55 to +125	YFF18AC1H472MT0Y9N
2	90 to 300	0 50	1	-55 to +125	–55 to +125	YFF18AC1H222MT0Y0N
2	90 to 300	0 50	1	-55 to +125	–55 to +125	YFF18AC1H222MT0Y9N
6	200 to 300	0 50	1	-55 to +125	-55 to +125	YFF18AC1H102MT0Y0N
6	200 to 300	0 50	1	-55 to +125	-55 to +125	YFF18AC1H102MT0Y9N
10	400 to 600	0 50	1	-55 to +125	–55 to +125	YFF18AC1H471MT0Y0N
10	400 to 600	0 50	1	-55 to +125	–55 to +125	YFF18AC1H471MT0Y9N
20	800 to 600	0 50	1	-55 to +125	–55 to +125	YFF18AC1H221MT0Y0N
20	800 to 600	0 50	1	-55 to +125	–55 to +125	YFF18AC1H221MT0Y9N
60	1500 to 600	0 50	1	-55 to +125	-55 to +125	YFF18AC1H101MT0Y0N
60	1500 to 600	0 50	1	-55 to +125	–55 to +125	YFF18AC1H101MT0Y9N
100	2000 to 600	0 50	1	-55 to +125	–55 to +125	YFF18AC1H470MT0Y0N
100	2000 to 600	0 50	1	-55 to +125	–55 to +125	YFF18AC1H470MT0Y9N
200	4000 to 600	0 50	1	-55 to +125	-55 to +125	YFF18AC1H220MT0Y0N
200	4000 to 600	0 50	1	-55 to +125	-55 to +125	YFF18AC1H220MT0Y9N

* The part numbers are TDK's standard specification products.

A Please be sure to request delivery specifications that provide further details on the features and specifications of the products for proper and safe use. Please note that the contents may change without any prior notice due to reasons such as upgrading.

公TDK

INSERTION LOSS VS. FREQUENCY CHARACTERISTICS

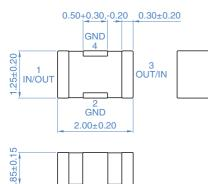


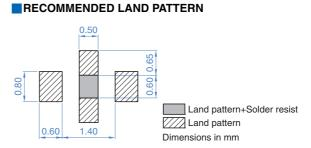
A Please be sure to request delivery specifications that provide further details on the features and specifications of the products for proper and safe use. Please note that the contents may change without any prior notice due to reasons such as upgrading.

⊗TDK

YFF21AC type (Feed through filter)

SHAPE & DIMENSIONS





* Make sure to connect the GND terminal of this product and the GND of the mounting circuit board by using through holes so that the distance between them is the shortest.

ELECTRICAL CHARACTERISTICS CHARACTERISTICS SPECIFICATION TABLE

Cutoff frequency (MHz)	Insertion los 30dB bandw (MHz)	vidth Edc (V)	age Rated curren Idc (A)	nt Operating temperature range (°C)	Storage temperature range (After mount) (°C)	Part No.*
0.1	0.4 to 30	00 16	1	-55 to +125	–55 to +125	YFF21AC1C474MT0Y0N
0.1	0.4 to 30	00 16	1	–55 to +125	–55 to +125	YFF21AC1C474MT0Y9N
0.1	2 to 25	00 25	1	-55 to +125	–55 to +125	YFF21AC1E104MT0Y0N
0.1	2 to 25	00 25	1	–55 to +125	–55 to +125	YFF21AC1E104MT0Y9N
0.1	5 to 20	00 25	1	–55 to +125	–55 to +125	YFF21AC1E473MT0Y0N
0.1	5 to 20	00 25	1	–55 to +125	–55 to +125	YFF21AC1E473MT0Y9N
0.2	10 to 20	00 25	1	-55 to +125	–55 to +125	YFF21AC1E223MT0Y0N
0.2	10 to 20	00 25	1	–55 to +125	–55 to +125	YFF21AC1E223MT0Y9N
0.5	20 to 20	00 25	0.4	-55 to +125	–55 to +125	YFF21AC1E103MT0Y0N
0.5	20 to 20	00 25	0.4	-55 to +125	–55 to +125	YFF21AC1E103MT0Y9N
1	40 to 20	00 50	0.4	-55 to +125	–55 to +125	YFF21AC1H472MT0Y0N
1	40 to 20	00 50	0.4	-55 to +125	-55 to +125	YFF21AC1H472MT0Y9N
2	70 to 20	00 50	0.4	-55 to +125	-55 to +125	YFF21AC1H222MT0Y0N
2	70 to 20	00 50	0.4	-55 to +125	–55 to +125	YFF21AC1H222MT0Y9N
5	200 to 20	00 50	0.4	-55 to +125	–55 to +125	YFF21AC1H102MT0Y0N
5	200 to 20	00 50	0.4	–55 to +125	–55 to +125	YFF21AC1H102MT0Y9N
10	400 to 50	00 50	1	-55 to +125	–55 to +125	YFF21AC1H471MT0Y0N
10	400 to 50	00 50	1	–55 to +125	–55 to +125	YFF21AC1H471MT0Y9N
20	700 to 50	00 50	1	-55 to +125	–55 to +125	YFF21AC1H221MT0Y0N
20	700 to 50	00 50	1	-55 to +125	–55 to +125	YFF21AC1H221MT0Y9N
50	1000 to 50	00 50	1	-55 to +125	-55 to +125	YFF21AC1H101MT0Y0N
50	1000 to 50	00 50	1	-55 to +125	-55 to +125	YFF21AC1H101MT0Y9N
100	2000 to 50	00 50	1	-55 to +125	–55 to +125	YFF21AC1H470MT0Y0N
100	2000 to 50	00 50	1	-55 to +125	-55 to +125	YFF21AC1H470MT0Y9N
200	3000 to 50	00 50	1	-55 to +125	-55 to +125	YFF21AC1H220MT0Y0N
200	3000 to 50	00 50	1	–55 to +125	–55 to +125	YFF21AC1H220MT0Y9N

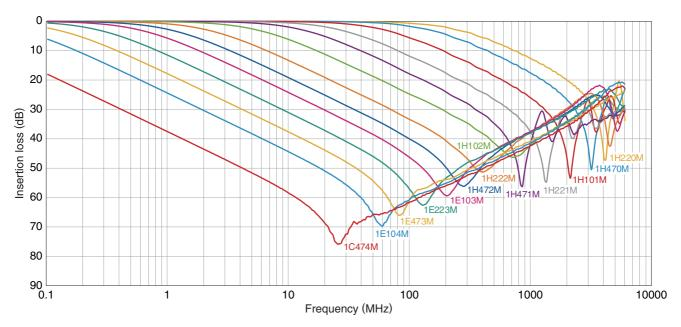
* The part numbers are TDK's standard specification products.

A Please be sure to request delivery specifications that provide further details on the features and specifications of the products for proper and safe use. Please note that the contents may change without any prior notice due to reasons such as upgrading.

公TDK

YFF-AC series YFF21AC type (Feed through filter)

INSERTION LOSS VS. FREQUENCY CHARACTERISTICS



A Please be sure to request delivery specifications that provide further details on the features and specifications of the products for proper and safe use. Please note that the contents may change without any prior notice due to reasons such as upgrading.

⊗TDK