

# PCM20B Phase Change Material

## Phase Change Material

PCM20B phase change thermal interface materials are designed to fill air gaps and voids between heat sources and heatsinks, while at the same time displacing entrapped air between surfaces. PCM20B is a solid at room temperature for ease of manufacture and changes phase at the working temperature to give a low thermal impedance. PCM20B is available in a wide range of formats, such as standard sheets and custom die cuts depending on the end application.

### Features

Naturally tacky and easy to use Low thermal resistance Long term reliability Good thermal conductivity Customized parts Maximize the contact area between surfaces

### **Applications**

Electronic components: IC, CPU, MOS LED, M/B, P/S, Heat Sink LCD, TV, Notebook PC, PC Telecom Device, Wireless Hub, etc. DDR II Module, DVD Applications, Hand-set applications, etc.

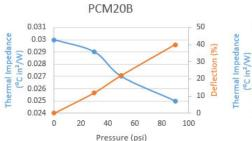
#### **Properties**

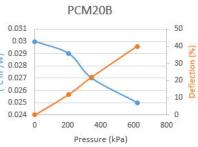
REACH Compliant

ROHS Compliant

Property	PCM20B	Unit	Test Method
Colour	Black	-	-
Carrier	Aluminum foil	-	-
Thermal Conductivity	2.5	W/mK	ASTM D5470
Thermal Impedance	0.03	°C in²/W	ASTM D5470
Phase Changing Temperature	50 ~ 60	°C	-
Density	2.2	g/cm³	-
Thickness	0.18	mm	-
Storage temperature	< 40	°C	-
Operating Temperature	-45 ~ 125	°C	-
Shelf Life	24	Months	-

## Thermal Impedance vs Pressure vs Deflection



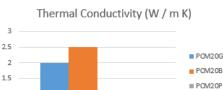


#### Data

1

0.5

0



T-Global Technology Limited 1 & 2 Cosford Business Park, Central Park, Lutterworth, Leicestershire LE17 4QU U.K.

Tel: +44 (0)1455 553 510 Email: sales@tglobaltechnology.com Web: www.tglobaltechnology.com Skype: tglobal.technology VAT #: GB 116 662 714

\* Data for design engineer guidance only. Observed performance varies in application. Engineers are reminded to test the material in application.

PCM20Y







## Standard Weights & Dimensional Tolerance

	Weight (gr)		
	Thickness (mm)	0.18	
Size	150x150	8.91	
	150x200	11.88	
	300x400	47.52	

\* All measurements in weights are in gr

\*\* All sizes are in mm

	Thickness (mm)	Tolerance (mm)
	0.3	±0.03
	0.5	±0.05
	0.8	±0.08
	1.0	±0.1
	1.2	±0.12
Die-Cut	1.5	±0.15
Thickness Tolerances	2.0	±0.2
	2.5 - 3.5	±0.25
	4.0 - 4.5	±0.3
	5.0	±0.35
	6.0 - 8.0	±0.4
	9.0	±0.45
	10.0	±0.5
	>10.0	±0.5

**NOTICE:** The information contained herein is to the best of our knowledge true and accurate. However, since the varied conditions of potential use are beyond our control, all recommendations or suggestions are presented without guarantee or responsibility on our part and users should make their own test to determine the suitability of our products in any specific situation. This product is sold without warranty either expressed or implied, of fitness for a particular purpose or otherwise, except that this product shall be of standard quality, and except to the extent otherwise stated T-Global Technology Europe and North America's invoice, quotation, or order acknowledgment. We disclaim any and liability incurred in connection with the use of information contained herein, or otherwise. All risks of such are assumed by the user. Furthermore, nothing contained herein shall be construed as a recommendation to use any process or to manufacture or to use any product in conflict with existing future patents covering any product or material or its use.